

ENVIRONMENTAL PRODUCT DECLARATION

SIMATIC CP343-1 GX31

6GK7343-1GX31-0XE0

Type II according to ISO 14021 including life cycle impact assessment (LCIA)



General information

This environmental product declaration (EPD) is based on the international standard ISO 14021 ("Environmental labels and declarations – Self declared environmental claims – Type II"). The data in this EPD has been evaluated on a full-scale life cycle assessment (LCA) study according to ISO 14040/44, taking into account the product category rules (PCR) for electronic and electrotechnical products and systems defined in EN 50693

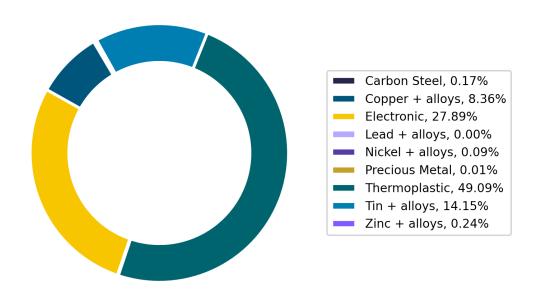
Siemens is dedicated to an environmentally conscious design of its products in line with IEC 62430 and has implemented an integrated management system according to ISO 9001, ISO 14001 and ISO 45001.

Products	6GK7343-1GX31-0XE0; 6GK7343-1CX10-0XE0; 6GK7343-1EX30-0XE0; 6FL4343-1CX10-0XE0
Represented by	6GK7343-1GX31-0XE0
Product Description	Communications processor CP 343-1 Advanced for connection of SIMATIC S7-300 CPU to Industrial Ethernet: PROFINET IO controller a./o. IO device; RT and IRT, MRP, PROFINET CBA; TCP/IP, ISO, UDP, S7 comm., S5-compat. communication (SEND/RECEIVE) with Fetch/Write RFC1006, Multicast Diagnostic extension, SNMP, DHCP, FTP client/server, email, Gigabit-SS1X RJ45 (10/100/1000); PROFINET interface 2x RJ45 (10/100 Mbit/s); PROFINET CBA; firewall/VPN; PROFIenergy.
Functional Unit	Production of 1 SIMATIC CP343-1 GX31 and use over the reference service lifetime of 10 years.

Material composition

The following chart outlines the overall material composition of the calculated reference product. Product weight of 0.46 kg adds up with packaging weight of 0.08 kg to a total weight of 0.53 kg. Packaging consists of Box, Fixing material, Foil Film Wrap Baq Label, Paper.

Product Weight 0.46 kg



Substance assessment

At Siemens, we are committed to the development and production of environmentally sound and sustainably produced equipment. This includes avoiding hazardous substances in our products without compromising their benefits for our customers. Please visit the following website to learn more about how we comply with product-related environmental regulations like RoHS, REACH, WEEE and others: Product Related Environmental Protection

Life cycle stages and reference scenarios



Manufacturing

This stage covers the extraction of natural resources, production of raw materials, manufacturing, packaging, and transport distances.



Distribution and Operation

This stage covers the product's distribution, installation, use, and maintenance. Different operating conditions can lead to deviations from the reference scenario.



End-of-Life

This stage covers the disassembly, material recycling and thermal treatment of all recyclable materials as well as the disposal of all other materials.

Scenarios

Energy model used:

Germany (standard mix), Europe (standard mix)

Transportation model used:

Truck-trailer (GLO), 34-40t gross weight, 3500 km default distance

Energy model used:

Europe (standard mix)

Distribution scenario:

Truck-trailer, 34 - 40t gross weight 3500.0 km

Use scenario:

4,032 W full load, 100% service uptime: reference lifetime 10 years

Energy model used:

EME/

End-of-life methodology:

Modeled according to Cut-off methodology.

Key environmental performance indicators

The following impact categories characterize the product's environmental footprint. They have been calculated with LCIA methodology EF3.0; LCA tool: Green Digital Twin (GDT), Database: One Siemens LCA Database (based on MLC CUP 2023.2, formerly GaBi)

To ensure the high quality and completeness of the LCA results, Primary Data have been used whenever possible. Datasets for resources, such as electrical energy or natural gas, are chosen from the region where the device is produced and assembled. If primary data are not available, datasets reflecting state-of-the-art manufacturing technology are considered.

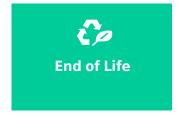
Impact Category	Unit	Total	Manufacturing	Distribution	Operation	End of Life
Acidification	Mole of H+ eq	5.13E-01	2.40E-01	1.10E-05	2.74E-01	1.19E-04
Climate change – total	kg CO2 eq	1.53E+02	2.64E+01	1.00E-02	1.26E+02	5.45E-01
Climate change – fossil	kg CO2 eq	1.52E+02	2.62E+01	9.93E-03	1.25E+02	5.44E-01
Climate change – biogenic	kg CO2 eq	1.30E+00	1.74E-01	4.25E-05	1.13E+00	1.17E-04
Ecotoxicity, freshwater – total	CTUe	2.02E+02	2.02E+02	9.39E-02	0.00E+00	1.97E-01
Eutrophication, freshwater	kg P eq	4.97E-04	1.30E-04	3.60E-08	3.66E-04	3.66E-07
Eutrophication, marine	kg N eq	8.65E-02	2.50E-02	3.51E-06	6.15E-02	3.53E-05
Eutrophication, terrestrial	Mole of N eq	9.15E-01	2.69E-01	4.22E-05	6.45E-01	4.82E-04
Human toxicity, cancer – total	CTUh	4.03E-08	1.18E-08	1.93E-12	2.85E-08	1.00E-11
Human toxicity, non-cancer – total	CTUh	1.45E-06	4.10E-07	1.05E-10	1.04E-06	5.37E-10
lonising radiation, human health	kBq U235 eq	6.26E+01	1.50E+00	3.73E-05	6.11E+01	8.55E-03
Land Use	dimensionless (pt)	9.83E+02	1.64E+02	5.61E-02	8.19E+02	1.35E-01
Ozone depletion	kg CFC-11 eq	3.56E-09	1.73E-09	9.91E-16	1.83E-09	2.76E-13
Particulate matter	Disease incidences	4.46E-06	2.19E-06	7.71E-11	2.27E-06	8.85E-10
Photochemical ozone formation, human health	kg NMVOC eq	2.44E-01	7.78E-02	9.48E-06	1.66E-01	9.67E-05
Resource use, fossils	MJ	2.61E+03	3.51E+02	1.32E-01	2.26E+03	4.17E-01
Resource use, mineral and metals	kg Sb eq	5.86E-03	5.83E-03	1.02E-09	3.42E-05	5.45E-09
Water use	m³ water eq deprived water	3.29E+01	4.70E+00	1.13E-04	2.81E+01	5.13E-02

Climate Change

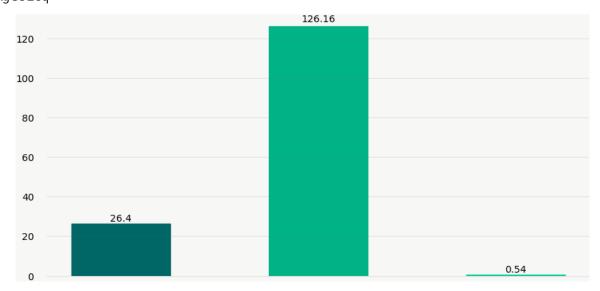
This chart shows the overall impact of the product on climate change – total. The operations phase is the lifecycle phase with the biggest overall impact. Different operating conditions can lead to deviations from the references cenario. The distribution stage of the reference product is not shown in the chart due to its relatively small contribution to climate change and its impact is included in the operation bar.







kgCO2eq





End-of-Life results

The end-of-life stage was modelled by shredding of the device, followed by sorting and material separation process.

It leads to:

- an overall product recyclability of up to 29% mainly due to metal content
- an energy recoverability of up to 65% from plastic materials
- a minimum disposal rate of 7%

The exact final values depend on the used recycling process and add up to 100%.

Note: The device should not be disposed of as unsorted municipal waste. Special treatment for specific components may be mandated by law or recommended for environmental reasons. Observe all local and applicable laws.

Legal Disclaimer

This Environmental Product Declaration (EPD) is for information purposes only. It is based upon the standards mentioned above.

This EPD does not warrant or guarantee the composition of a product or that the product will retain a particular composition for a particular period. Therefore, all warranties, representations, conditions, and all other terms of any kind whatsoever implied by statute or common law are – to the fullest extent permitted by applicable law – excluded.

Siemens therefore does not assume any liability for any error or for any consequence which may arise from the use of this information to the maximum extent under the law.

Please be aware that the data of this EPD cannot be compared with data calculated based upon product category rules (PCRs) other than the standards mentioned above. The values given are only valid within the context specified and cannot be used directly to draw up the environmental assessment of an installation.

Published by Siemens AG

Digital Industries

Process Automation

Östliche Rheinbrückenstr. 50 76187 Karlsruhe, Deutschland

Subject to changes and errors.

The information given in this document only contains general descriptions and/or performance features which may not always specifically reflect those described, or which may undergo modification in the course of further development of the products. The requested performance features are binding only when they are expressly agreed upon in the concluded contract.

All product designations may be trademarks or product names of Siemens AG or other companies whose use by third parties for their own purposes could violate the rights of the owners.

 $\ensuremath{\text{@}}$ 2023 by Siemens AG, Berlin and Munich



For other MLFBs covered by this EPD, please consider the following factors:

Product	Description	Manufacturing	Distribution	Operation	End-of-Life
6GK7343-1GX31-0XE0	S7-300 Industrial Ethernet CP Advanced	1	1	1	1
6GK7343-1CX10-0XE0	Kommunikationsprozessor CP 343-1 Lean	1	1	0,4	1
6GK7343-1EX30-0XE0	Kommunikationsprozessor CP 343-1	1	1	0,4	1
6FL4343-1CX10-0XE0	Kommunikationsprozessor CP 343-1 BACNET	1	1	0,4	1